

MODULE 3:

Digital Communication, Content Sharing and Responsible Practices. How to share the digital content through digital platforms?

CONTENT 7: How to create a website























Why create a website?

Creating a website is a fundamental skill in the digital age, essential for personal branding, business, and content sharing. Whether you are a beginner or have some experience, understanding the steps involved can help you build an effective and professional online presence.











Planning Your Website

Planning is the first and most crucial step in creating a website. It involves defining the purpose, audience, and structure of your site.

Key Steps:

Define Purpose: What is the main goal of your

website? (e.g., blog, portfolio, e-commerce)

Identify Audience: Who are you targeting? Understand

their needs and preferences.

Content Outline: Plan the content you need (e.g., home

page, about page, contact page).

Sitemap: Create a visual map of your site's structure.

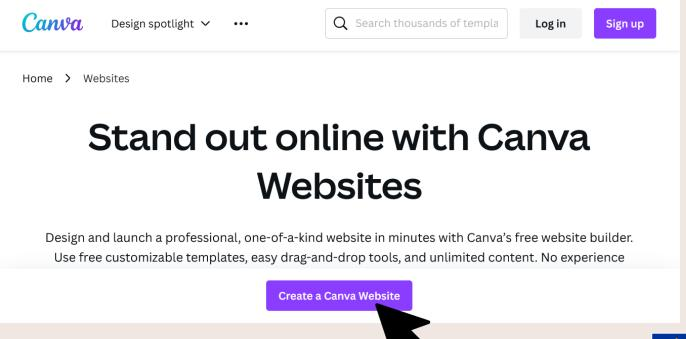








1. Go to canva.com/website-builder, and click "Create"

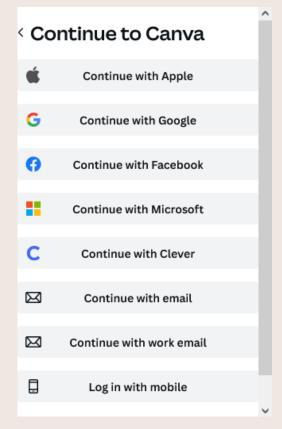








2. Login to your profile, or sing-up create a profile using your preferred service.

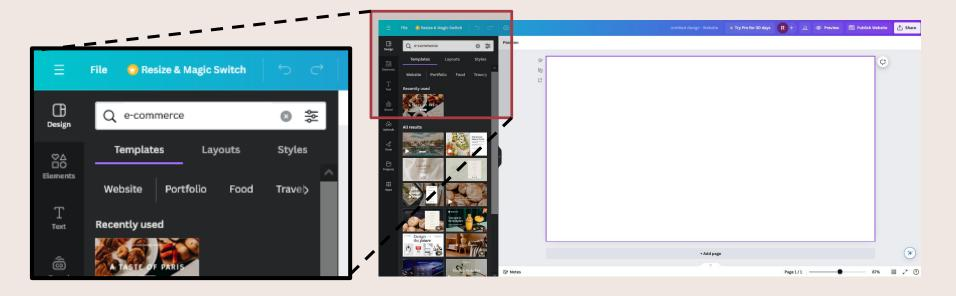








3. Type in to search for a website template, for example: "e-commerce"

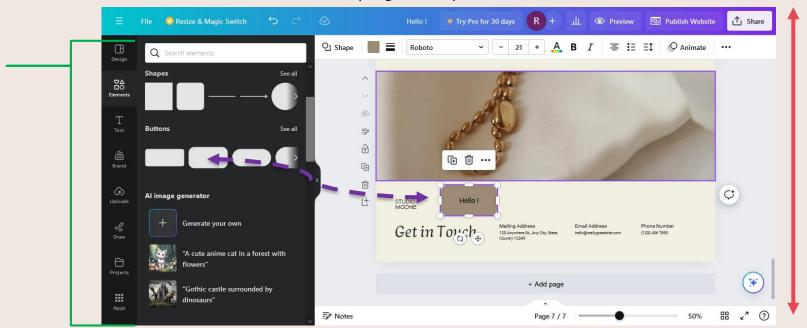








4. Select a template to edit. Use left panel to add, or change contents. Scroll down to check pages of your website.



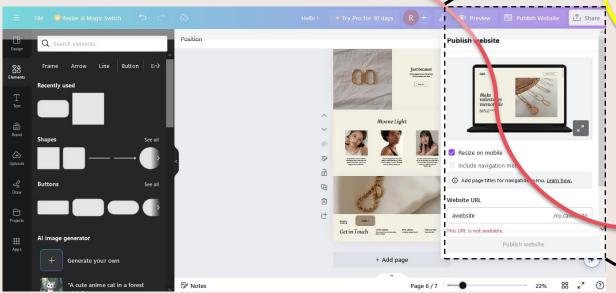


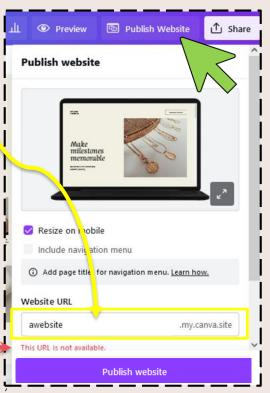




5. When ready, click publish website button, then type in your domain name. If this name is already taken, or not usable, you will see a warning.

Lastly, click publish website to publish your website.



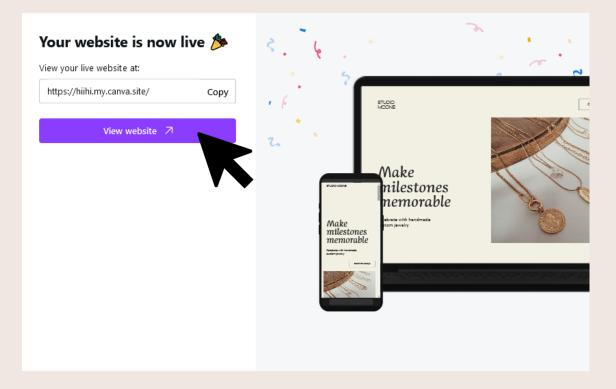








6. Your website is now available in the internet at the given address.





Useful links

- How to create a website for beginners
- Website creation tools

Quiz

Question:

Which of the following is NOT a key step in the planning phase of creating a website?

- a) Defining the website's purpose
- b) Identifying the target audience
- c) Selling advertisements on the website
- d) Creating a sitemap