

MODULE 3:

Digital Communication, Content Sharing and Responsible Practices. How to share the digital content through digital platforms?

CONTENT 10: How To Change The Formats Of Contents





















Converting Digital Content Formats

Converting digital content from one format to another is often necessary to meet different platform requirements, improve compatibility, or enhance usability.



Source: Freepik







1- Text Format Conversion

Changing text formats can help ensure compatibility with different software and devices.

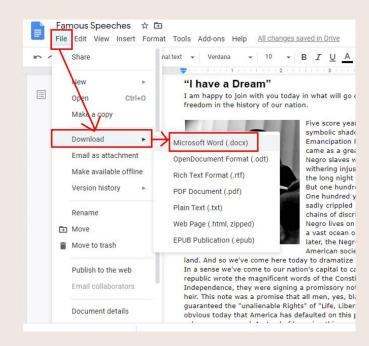
KEY STEPS:

- Convert Between Document Formats: DOCX, PDF, TXT, etc.
- Export to Different Formats: Save documents in different formats for compatibility.

TOOLS:

- Microsoft Word: Save as DOCX, PDF, TXT.
- Google Docs: Export as DOCX, PDF, TXT.
- Adobe Acrobat: Convert various file types to PDF.

cf. Module 2 - Content 2









2- Image Format Conversion


Image format conversion is essential for optimizing quality, file size, and compatibility with different platforms.

KEY STEPS

- Convert Between Formats: JPEG, PNG, GIF, TIFF, etc.
- Adjust Quality and Size: Optimize images for web use or printing.

TOOLS

- Adobe Photoshop: Save images in different formats.
- GIMP: Free tool for image format conversion.
- Online Converters: Websites like Convertio and Online-Convert.



Source: Freepik





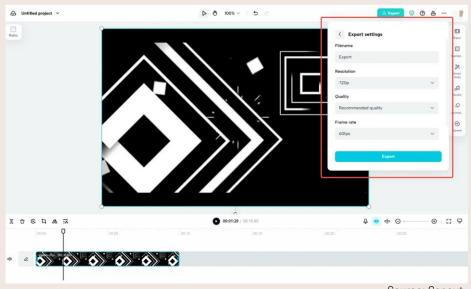


3- Video Format Conversion

Video format conversion is often necessary to ensure compatibility with different devices and platforms.

KEY STEPS

- Convert Between Formats: MP4, AVI, MOV, MKV, etc.
- Adjust Resolution and Compression: Optimize videos for streaming or high-quality playback.
 TOOLS
- HandBrake: Free tool for converting videos.
- Adobe Premiere Pro: Export videos in various formats.
- CapCut: Online video editor with video conversion features











4- Audio Format Conversion

Audio format conversion can help improve compatibility, file size, and quality.

KEY STEPS

- Convert Between Formats: MP3, WAV, AAC, FLAC, etc.
- Adjust Bitrate and Quality: Optimize audio files for different uses.

TOOLS

- Audacity: Free tool for audio editing and conversion.
- Adobe Audition: Professional audio conversion and editing.
- Online Converters: Websites like Zamzar and Online-Convert.



Source: AudioCovert







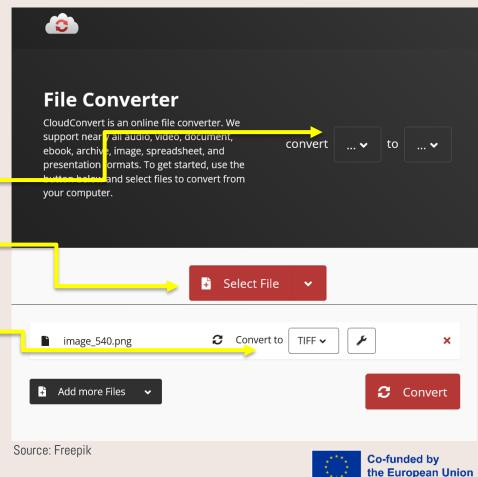
File Format Conversion

How To Convert A Document, Image or Video File To Different Format?

- 1- Go to https://cloudconvert.com
- 2- Select the file type of your file OR

Click and select your file from your device directly

- **3-** Select the file type you want
- **4-** Click "Convert" and click "Download" when finished.









Useful Links

- https://l24.im/yiw9
- https://l24.im/GsUYO





References

- https://creativecloud.adobe.com/
- https://www.capcut.com/

